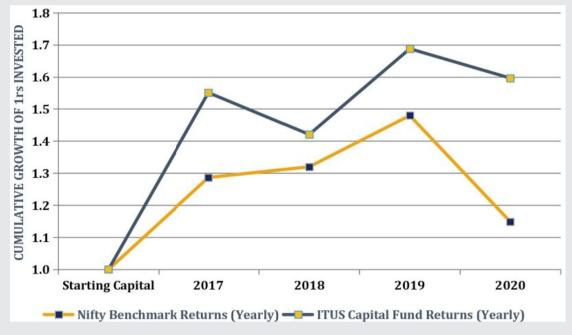
ITUS CAPITAL MAY 2020 FACTSHEET



FUND OVERVIEW

To build a concentrated portfolio of businesses across a range of market capitalizations representing a Return on Equity of > 20% sourced at a significant discount to fair value.

TRACK RECORD OF THE FUND MANAGER



Rs.1 invested in the fund in 2017 would be **worth Rs. 1.6 today vs a comparable Rs. 1.1** in NIFTY

KEY FACTS

: Equity
: India Multi Cap Portfolio
: 1 Jan 2017
: INR
: INR 50 L
: Kotak
: PMS
: 1% p.a.
: 15% over a hurdle rate of
15%

PORTFOLIO MANAGER Naveen Chandramohan

ITUS CAPITAL PERFORMANCE RECORD

RETURNS – ITUS CAPITAL vs Benchmark (yearly)

YEAR	2017	2018	2019	2020
FUND RETURN (after fees)	55.10%	-8.40%	18.80%	-5.42%
NIFTY (benchmark)	28.65%	2.60%	12.10%	-22.38%

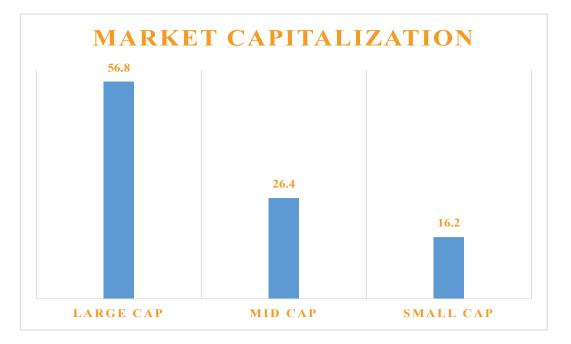
RETURNS - ITUS CAPITAL vs Benchmark (granular)

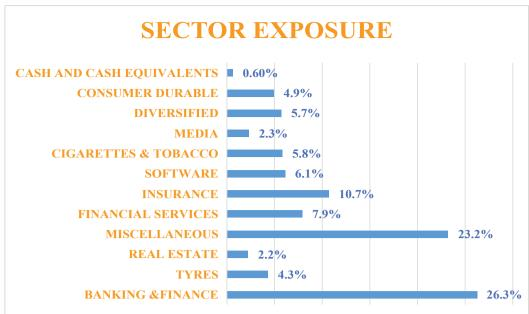
YEAR	1M	3M	6M
FUND RETURN	0.78%	-1.45%	-5.80%
INDEX RETURN	-2.84%	-15.68%	-21.66%

TOP 10 HOLDINGS

S. NO.	STOCK NAME	% HOLDING
1	HDFC BANK LIMITED	13.1%
2	SYNGENE INTERNATIONAL LIMITED	9.2%
3	ICICI BANK LIMITED	9.1%
4	MCX INDIA LIMITED	8.9%
5	HDFC AMC	7.9%
6	INFOSYS LIMITED	6.1%
7	ITC LTD	5.8%
8	VOLTAS LIMITED	5.7%
9	ICICI Lombard	5.5%
10	HDFC Life	5.2%

ITUS Capital started investing as of January 2017 The main fund has generated a return of 14.7 % IRR since Jan 2017





FEES AND CHARGES

Set up Fees	None
Fixed Management Fees	1% p.a. (charged quarterly)
Minimum Investment	INR 50 L
Performance fees	15% charged over a 15% hurdle rate (with no catch up)
Nature of portfolio	Open-ended
Custodian	Kotak Mahindra Bank Ltd
Account Opening	Separate demat account opened for the individual with a custody arrangement.

Please Note:

Many of the stocks are part of the existing ITUS Capital portfolio. These stocks may or may not be bought for new clients. Past performance may or may not be sustained in future and should not be used as a basis for comparison with other investments. The strategy may or may not have any future holdings in these stocks. The companies mentioned above are only for the purpose of explaining the concept and should not be construed as recommendations from Itus Capital. The exposures of some of the stocks are greater than 10% because of the gains accrued in the investments.